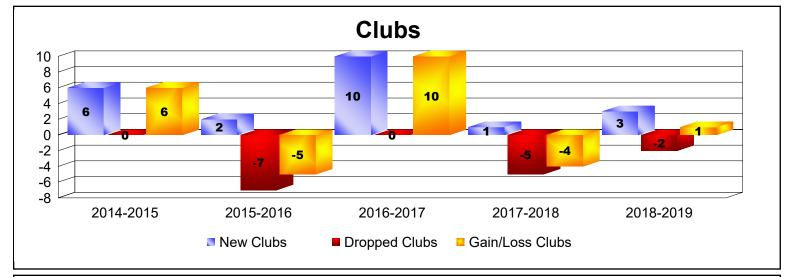
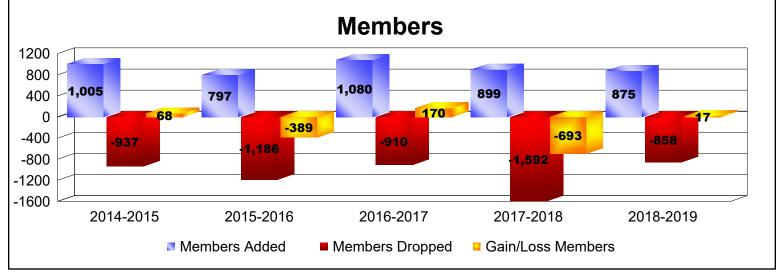
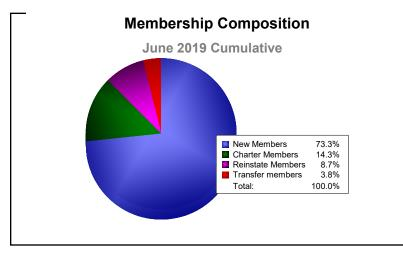
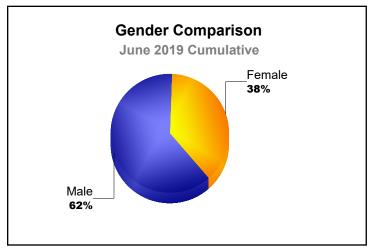
District 300A2 As of June 2019 Cumulative

Year	New Clubs	Dropped Clubs	Gain/ Loss Clubs	New Members	Charter Members	Reinstate Members	Transfer Members	Total Member Added	Total Members Dropped	Gain/ Loss Members
2014-2015	6	0	6	684	237	64	20	1005	-937	68
2015-2016	2	-7	-5	593	74	112	18	797	-1186	-389
2016-2017	10	0	10	674	331	61	14	1080	-910	170
2017-2018	1	-5	-4	718	61	102	18	899	-1592	-693
2018-2019	3	-2	1	641	125	76	33	875	-858	17
Average	4	-3	2	662	166	83	21	931	-1097	-165









MBR0065 Page 1 of 1 10/23/2019 1:29:17PM